AJPS AMERICAN JOURNAL of POLITICAL SCIENCE

Unprincipled Principals: Co-opted Bureaucrats and Corruption in Ghana 🗊 😂

Sarah Brierley London School of Economics and Political Science

Abstract: In theory, granting politicians tools to oversee bureaucrats can reduce administrative malfeasance. In contrast, I argue that the political control of bureaucrats can increase corruption when politicians need money to fund election campaigns and face limited institutional constraints. In such contexts, politicians can leverage their discretionary powers to incentivize bureaucrats to extract rents from the state on politicians' behalf. Using data from an original survey of bureaucrats (N = 864) across 80 randomly sampled local governments in Ghana, I show that bureaucrats are more likely to facilitate politicians' corrupt behavior when politicians are perceived to be empowered with higher levels of discretionary control. Using qualitative data and a list experiment to demonstrate the mechanism, I show that politicians enact corruption by threatening to transfer noncompliant officers. My findings provide new evidence on the sources of public administrative deficiencies in developing countries and qualify the presumption that greater political oversight improves governance.

Verification Materials: The data and materials required to verify the computational reproducibility of the results, procedures, and analyses in this article are available on the *American Journal of Political Science* Dataverse within the Harvard Dataverse Network, at: https://doi.org/10.7910/DVN/HS9HW3.

orldwide, trillions of dollars of public money are lost in corrupt deals each year (Transparency International 2014). Corruption is a symptom of weak institutions and is especially prevalent in poorer countries (Svensson 2005). Corruption impairs development by increasing the cost of public goods and services (Di Tella and Schargrodsky 2003; Bandiera, Prat, and Valletti 2009) and decreasing their quality (Olken 2007). While previous explanations of corruption focus on institutional (Gingerich 2013; Schwindt-Bayer and Tavits 2016) and cultural (Treisman 2000) factors, more recent scholarship analyzes individual agents' incentives to misappropriate public funds. For example, microlevel theories of corruption focus on the relationship between politicians and bureaucrats (Banerjee, Hanna, and Mullainathan 2013), which helps explain variation in corruption within countries in ways that

country-level covariates cannot. This article presents a microtheory of corruption that considers the incentives of politicians and civil servants to steal from the state.

Agency theory recognizes that bureaucrats and politicians often have different goals. Thus, a primary concern of public administration scholars has been to show that politicians have tools to control bureaucrats' behavior (McCubbins, Noll, and Weingast 1987). Previous studies have shown that politicians use a range of *ex ante* and *ex post* mechanisms to limit bureaucratic shirking and the distortion of policy away from the intent of the politicians who delegated its implementation (McCubbins and Schwartz 1984). These models assume that bureaucrats are the source of agency loss. Applied to corruption, this suggests that politicians want to stop administrative corruption to enhance voters' welfare, whereas bureaucrats

American Journal of Political Science, Vol. 64, No. 2, April 2020, Pp. 209-222

©2020, Midwest Political Science Association

Sarah Brierley is an Assistant Professor of Comparative Politics, Department of Government, London School of Ecnomics and Political Science, Houghton Street, London WC2A 2AE, United Kingdom (s.brierley@lse.ac.uk).

The author gratefully acknowledges funding from the International Growth Centre. I thank Samuel Kweku Yamoah for outstanding field management and the team of survey enumerators. I thank the staff at the Ghana Center for Democratic Development, in particular Kwabena Aborampah Mensah, for collaborating with me and hosting me during my fieldwork. I also thank the staff at the Ministry of Local Government and Rural Development for helping the survey team gain access to the local governments in the sample. I am thankful for helpful comments on earlier versions of this article from Graeme Blair, Ruth Carlitz, Darin Christensen, George Derpanopoulos, Barbara Geddes, Daniel Gingerich, Chad Hazlett, David Lagakos, George Ofosu, Daniel Posner, Mike Thies, Andrea Vilán, and Martin Williams. This research was approved by the UCLA Institutional Review Board under Protocol #15-001750.

Moreover, these models, informed by observations in developed democracies, assume high levels of horizontal accountability and strong electoral institutions that align the preferences of politicians with those of voters. However, politicians often do not face such constraints in developing democracies, yet they encounter significant pressure to obtain funds to conduct election campaigns. This pressure gives incumbent politicians an incentive to steal from the state (Bussell 2013; Gingerich 2013). Interference in public procurement offers an attractive source of funding to politicians (Mironov and Zhuravskaya 2016). However, politicians who want to capture rents in this way must secure the cooperation of bureaucrats in order to manipulate procurement processes. Oversight tools enable politicians to co-opt bureaucrats and incentivize them to engage in illicit practices. Although bureaucrats can engage in corruption for themselves, this is difficult in work environments where political higher-ups closely monitor their activities. I argue that in such settings, bureaucrats often engage in corruption on behalf of their political principals.

I analyze subnational variation in corruption and demonstrate a positive relationship between politicians' ability to control bureaucrats and corruption in local governments in Ghana. The oversight tool I study is geographic transfers-politicians' ability to transfer bureaucrats from one location to another.¹ I investigate one common form of corruption: corruption in public procurement. To analyze corrupt procurement, I conduct an original survey of bureaucrats (N = 864) across a random sample of 80 local governments. To measure corruption, I use a randomized-response (RR) survey method.² This technique aims to solicit honest responses and has been shown to produce unbiased estimates of sensitive outcomes (Blair, Imai, and Zhou 2015; Rosenfeld, Imai, and Shapiro 2016). Although existing empirical work uses audits to investigate corruption among local governments (Ferraz and Finan 2008, 2011), such data are only reliable when these audits are conducted by bureaucrats who are themselves independent. These conditions do not hold in Ghana, where local politicians bribe auditors to refrain from reporting misconduct.³

Controlling for other factors that might influence corruption, my results show that bureaucrats' propensity to engage in corruption varies according to the extent to which bureaucrats perceive that politicians can control their careers. Specifically, when bureaucrats believe politicians can easily transfer them, there is a 53% chance that the bureaucrats will report that there is corruption in public procurement in their local government. This figure drops by 27 percentage points when politicians are perceived to have low levels of control over transfers. I assess the proposed mechanism using qualitative data and a list experiment, which confirm that bureaucrats think that indiscriminate transfers impose significant costs on them and that exposing corruption is likely to cause politicians to transfer them.

This article makes at least three significant contributions to the literature. First, it brings to the forefront the idea that the real problem caused by bureaucratic delegation in developing countries has less to do with politicians' ability to control bureaucrats, and more to do with the difficulties that voters, judges, and opposition politicians have to ensure that the politicians themselves are accountable. Indeed, the premise that politicians make good principals may be very inappropriate in developing settings. Accordingly, policy makers who seek to improve public service delivery must consider the need to *protect* bureaucrats from unchecked political oversight.

Second, I highlight how political control over bureaucrats' careers after bureaucrats have been hired can encourage corruption. My findings complement Wade (1982) and Iyer and Mani (2012), who also demonstrate that transfers is a potent control mechanism available to politicians in developing democracies. My results suggest that while the adoption of meritocratic recruitment practices is a critical component of public-sector professionalization (Geddes 1994; Grindle 2012) and a potential strategy to reduce corruption (Oliveros and Schuster 2018), bureaucrats hired on the basis of merit may still have strong incentives to engage in graft.

Third, I build on prior research to show how survey techniques designed to measure sensitive behavior can be used to estimate levels of corruption. Perhaps surprisingly, this article is among the first quantitative studies on corruption that relies on responses collected from individual bureaucrats. The advantage of surveying bureaucrats is that the data come from the actors involved in political corruption themselves, rather than

¹I focus on transfers because Ghanaian politicians cannot fire bureaucrats who resist their demands.

²I discuss this method and my implementation of it in detail in the third section. The specific form of corruption in procurement that I study are kickbacks from a firm to a politician. I ask bureaucrats whether firms that win public contracts in their districts give part of the contract sum to the ruling party.

³The result is that the local governments that look the most corrupt on paper may be the least corrupt in practice, and vice versa.

from secondhand reports from country experts, firms, or civil society activists. Building on innovative work by Gingerich (2013), Gingerich et al. (2016), and Kraay and Murrell (2016), who also use randomized-response techniques to study corruption, this article demonstrates the applicability of the RR method in a lower-income setting. The article also complements a growing body of research that measures corruption using violations in procurement practices (Charron et al. 2017; Di Tella and Schargrodsky 2003; Lewis-Faupel et al. 2016).

Theory: Politicians, Bureaucrats, and Corrupt Procurement Bureaucratic Delegation

Modern accounts of delegation discuss the advantages of granting politicians tools to control bureaucrats in order to limit civil servants' ability to shirk, steal, or distort policies. Scholars justify granting politicians the upper hand over bureaucrats in three ways (Kiewiet and McCubbins 1991). First, politicians are elected by the people and therefore have a democratic mandate to determine policies. Second, elections, supported by a range of horizontal institutions, such as independent judiciaries, help voters punish politicians who deviate from voters' preferences, thereby deterring wrongdoing.⁴ Third, politicians have policy ideal points that are close to the median voter's preferences. Since bureaucrats are not elected, and may have policy preferences that are far from those of the median voter, citizens cannot hold them to account if they implement unpopular policies (Prendergast 2008).

An important question is whether justifications for bureaucratic subordination that hold in developed democracies also apply in the context of developing democracies. On the one hand, many recognize that autonomy is a critical component of an institutionalized political system (Huntington 1968; Weber 1978). Historical accounts of the professionalization of the public sector in Britain and the United States describe the process of taking power out of politicians' hands (Carpenter 2001; Richards 1963). On the other hand, some scholars recommend exercising caution when contemplating isolating the bureaucracy in developing states. For example, Fukuyama (2013) argues that the lower the capacity of the state, the less autonomy civil servants should have. Policy prescriptions along these lines have led to an emphasis on political oversight.⁵ Fukuyama writes that "for the past decade, international donors have been advising developing countries to decrease the amount of discretion in the behavior of their bureaucracies" (2013, 361).

I examine bureaucrat–politician relationships in developing democracies and argue that justifications for high levels of political control over bureaucrats often do not hold in these contexts. In developing democracies, politicians have a strong motive to capture public rents. These motives can push politicians' ideal points away from that of the median voter. At the same time, lack of institutional constraints means that politicians can divert public resources and go unpunished. The combination of strong motives to engage in corruption and the availability of opportunities means politicians may not make responsible principals. In these contexts, politicians can leverage formal or informal tools of bureaucratic oversight to extract rents from the state.

Politicians' Incentives

Politicians' motive to capture corrupt rents is driven in large part by their need to finance their election campaigns. The relationship between corruption and campaign funding has been shown in many developing regions: in Latin America (Gingerich 2013), South Asia (Bussell 2013), and Africa (Mwangi 2008). In the context of African democracies, lack of regulations on campaign spending and donations, and limited oversight, inflate election costs for candidates (Ohman 2014; Saffu 2003).⁶ In Ghana, parliamentarians typically spend more than twice their annual salaries on elections (Lindberg 2003). In Kenya, parliamentary candidates run the "personal risk of bankruptcy" in their attempts to run for office (Coalition for Accountable Political Financing 2007). Pressure to finance campaigns ensures that the ideal points of politicians can become distant from those of the median voter: Incumbent politicians extract funds meant

⁴In developed democracies, political corruption remained rampant until corruption tribunals were handed over to independent courts (Eggers and Spirling 2014).

⁵For innovative experimental work that investigates the relationship between oversight and corruption, and between political oversight and bureaucratic monitoring, see Olken (2007) and Raffler (2019), respectively. Gulzar and Pasquale (2017) also demonstrate that when local bureaucrats answer to a single—as opposed to multiple—politicians, public programs operate more effectively. Their article demonstrates the potential positive role that politicians can play in motivating bureaucrats to work hard.

⁶Ohman (2014, 56) notes that "given the scarcity of spending limits, and doubts about whether existing limits are enforced, it is fair to say that (as with contribution limits) this type of regulation [regulation on spending] plays no practical role in African political finance."

for public projects and siphon them into their parties' campaign chests.

Politicians' diversion from the common good occurs because of low levels of horizontal accountability. Although parliaments, judiciaries, and anti-corruption bodies in Africa have been able to push back against political predation on occasions, these actions rely on "serious leaders, significant resources, and independent legal authority" (Diamond 2008, 139). All too often, judiciaries and legislatures fail to assert themselves against the executive branch (Barkan 2009; Prempeh 2008). This means that political wrongdoing, including financial misappropriation, often goes undetected and unpunished. Without the threat of punishment, politicians are not deterred from engaging in corruption. Where the judiciary and legislature struggle to hold the executive and incumbent politicians to account, bureaucrats are at risk of becoming subject to the whims of corrupt politicians.

Finally, politicians' incentives to manipulate bureaucratic processes and extract rents are enhanced by the challenges that voters face to hold them to account. Though many citizens seek to condition their votes on the performance of politicians (Bratton, Bhavnani, and Chen 2012), they often struggle to obtain the information necessary to do so (Gottlieb 2016; Grossman and Michelitch 2018). Especially relevant is the lack of information that voters have on the resources available to politicians to promote development (Gottlieb 2016; Reinikka and Svensson 2011). Politicians can leverage these information asymmetries to divert public funds. Voters' limited knowledge of public budgets, as well as the scale of money involved in constructing new infrastructure, makes public procurement an area that is particularly susceptible to political corruption (Di Tella and Schargrodsky 2003; Lewis-Faupel et al. 2016; Mironov and Zhuravskaya 2016).

Bureaucrats' Incentives

Whereas politicians have an incentive to capture rents to fund their campaigns, bureaucrats have an incentive to use their public-sector positions to achieve two goals: first, to advance their careers; and second, to work in areas with relatively high levels of economic development (Dal Bó, Finan, and Rossi 2013). The latter goal is particularly relevant in developing countries because of high internal variation in wealth.

Regarding the first incentive, the predictability of career advancement is a key indicator of meritocracy (Evans and Rauch 1999; Weber 1978). However, research shows that promotions in the public sector are often politicized. For example, in India, bureaucrats' propensity to obtain prestigious posts depends on both their ability as well as their loyalty to elected officials (Iyer and Mani 2012). Regarding the second incentive, bureaucrats in developing countries generally prefer to live and work in economically developed locations, in part to access higher-quality public services such as schools.⁷

A third goal that bureaucrats may hold is to use their positions to capture illicit rents (or bribes) for themselves (Olken and Pande 2012; Shleifer and Vishny 1993). While all bureaucrats may have a motive to engage in corruption for personal gain, the opportunity to be corrupt is not constant across positions. Variation in opportunity depends on the extent to which bureaucrats work independently, whether they are monitored either by political higher-ups or other bureaucrats, and whether bureaucrats' primary output involves exchanges with individuals. Frontline service workers, such as doctors, work independently, are not usually closely monitored, and provide individual services to clients. Under such conditions, bureaucrats have opportunities to extract bribes from clients. In comparison, bureaucrats in line ministries or local governments usually work in teams, are monitored by politicians, and do not directly sell outputs (e.g., driver's licenses, drugs, and electricity connections) to citizens; corruption requires coordination, which limits bureaucrats' opportunities to capture rents. I focus here on the behavior of the latter kind of bureaucrats.

Politicians' Informal Control over the Careers of Bureaucrats

Given politicians' incentive to capture state funds, and the incentives of bureaucrats to advance their careers and live in wealthier localities, politicians can use tools of oversight to manipulate bureaucratic processes and extract rents. Although politicians often cannot hire and fire bureaucrats or alter their wages (Evans 1995), in many cases an important oversight mechanism is discretion over where bureaucrats work (Wade 1982).

Politicians ability to *transfer* bureaucrats to different geographic locations is an extremely potent form of political discretion because it imposes costs on bureaucrats in terms of both career progression and quality of life. Not only can politicians manipulate the transfer process to move bureaucrats to undesirable locations, but bureaucrats who are frequently moved are also likely to develop a reputation as "bad" officers, which may damage their

⁷A recruitment experiment in Mexico, where public agencies randomized advertised wages for the same job, shows that candidates are attracted to positions in poorer communities only when they are compensated with high wages (Dal Bó, Finan, and Rossi 2013).

opportunities for career advancement. Bureaucrats who want to advance in their careers or increase the likelihood of working in a specific location may have to satisfy the demands of politicians, including by helping them steal from the state. Politicians can therefore use transfers to micromanage bureaucrats or force them to capture illicit rents on their behalf.

Prior qualitative research documents politicians' coercive use of transfers. Discussing bureaucrats working in the irrigation sector in India, Wade (1982, 309-12) writes,

The pressures on any one individual to behave in a "corrupt" manner, whether in response to demands from superiors in the irrigation hierarchy or to satisfy the expectations of politicians and farmers, are very strong The usual way to punish an officer . . . [is] to transfer him to an undesirable post and place ... transfer is used both to punish someone who is taking "too much", and to punish someone taking too little.

I test the hypothesis that higher levels of political discretion lead to higher levels of corruption. I measure political discretion as politicians' ability to transfer bureaucrats to offices in other towns or cities. I assess the theory in the context of politicians and bureaucrats who work in local governments in Ghana. Ghana is an appropriate case to assess the theory, as election campaigns are extremely costly (Lindberg 2003). Local mayors are under pressure to raise campaign funds to deliver votes for presidential candidates. In terms of horizontal oversight, the parliament struggles to be independent, which facilitates corruption (Brierley 2012; Prempeh 2008). Finally, threats of transfers may influence the behavior of bureaucrats because of large disparities in economic development across the country. Focusing on a single case also allows me to hold constant potentially important country-level factors that explain corruption and leverage internal variation in political discretion.

Local Governments and Corrupt **Procurement in Ghana**

Political power in Ghana is decentralized to 216 local governments: one local government per district.⁸ Local governments are responsible for the development of districts, including the provision of basic infrastructure and 213

public works and services (Williams 2017). The president appoints a district chief executive (DCE; akin to a mayor) to head each local government, in consultation with the local branch of the ruling party. Thus, all mayors are members of the ruling party, regardless of the partisanship of the majority of voters in the district. In this article, when I discuss local politicians, I am referring to mayors/DCEs. The mayors in the analysis are aligned with the National Democratic Congress (NDC)-the party that won office in Ghana following the country's December 2012 elections. Each local government consists of both a political and a bureaucratic arm.

Each local government operates with an annual budget of 1-2 million USD, the majority of which is dedicated to the provision of local public goods. To construct public works, district assemblies award contracts to private firms following a public procurement process. Ghana's Public Procurement Act (2003) guides this process, which involves a number of steps. First, the assembly places an advertisement in a national newspaper that provides the details of the project and instructions on how firms can apply. Interested companies then purchase tender documents from the local government and submit their proposals.

At the close of the tender period, the assembly opens the secret bids in public. An evaluation committee, usually composed of three or four local bureaucrats,⁹ then evaluates and ranks the bids. Once the committee completes its evaluation, it reports to the district tender committee, chaired by the mayor; the members of this committee have an opportunity to ask questions and provide feedback. Finally, the local government sends an award letter to the winning contractor.

How Politicians Manipulate Public Procurement Processes

Two methods allow bureaucrats and politicians to rig the procurement process, which I call restricting sales and secret information.¹⁰ The first method involves mayors controlling which firms can purchase tender application documents. To restrict sales, bureaucrats print only three copies of the application documents and sell them to a

⁸Local governments are known as district, municipal, or metropolitan assemblies, with classifications based on the population of the district.

⁹Typically, the district engineer and the planning, budget, and, procurement officers serve on the evaluation committee.

¹⁰These strategies were described to me during interviews with over 50 local bureaucrats and politicians, as well as more than 30 experts on local governance, during multiple fieldwork trips between 2014 and 2018.

single contractor favored by the mayor.¹¹ When other contractors try to purchase application documents, bureaucrats inform them that the materials are not available. The favored contractor then submits all three bids either in the name of three companies he owns or companies that his friends or colleagues own. In the latter case, the contractor would ask his colleague to submit an incomplete application or to inflate the project budget to ensure he or she would not win the contract.

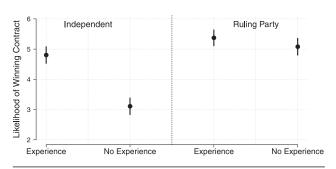
The secret information method involves an open tendering process, but politicians tip the field in favor of their preferred contractors by providing them with secret information to ensure they submit the lowest bid. Usually, the favored contractor gets access to internally produced cost estimates for the project. This allows the contractor to submit a low-cost budget in line with the estimate provided by the engineering department of the local government. Contractors who do not have access to official estimates present higher bids, as they are unsure of the exact specifications required by the local government; erring on the side of caution, they pad their budgets.¹² If contracts are awarded to the lowest bidder, one may assume that this method results in value for money and limits the size of the kickback that politicians receive. However, in practice, this is usually not the case. Though the contracted sum is low, once the favored firm has won the contract, the contractor can inform the local government that prices for raw materials have increased and ask for additional funds. Projects can end up costing more than three times the contracted sum.

Mayors tend to favor firms owned by constituency executives of the ruling political party. Party executives win contracts because of their past contributions to the election campaign of the governing party, or in exchange for promises of future financing. When mayors award contracts to party executives, these contractors are often not qualified to do the work. As one bureaucrat noted:

They [the DCE] tell you "give it to this contractor." They [the DCE] don't think about development, they think about how to win elections, and they need funds. The contractor needs to recoup what he has spent on the party. The contractors are all party financiers.

I verify this insight using a survey experiment implemented when I conducted the main survey discussed in this article. In the experiment, I presented audio

FIGURE 1 Survey Experimental Results: Which Contractors Win Public Contracts?



Note: The experimental vignettes were presented to respondents as a conversation between two colleagues (also bureaucrats). Respondents recorded how likely the firm they heard about was to win the hypothetical contract. Higher values (from 1 to 7) indicate a greater likelihood of the contractor receiving the contract. I randomly manipulated the two variables of interest using the following sentences. *Experience of contractor*. "The contractor has (does not have) a lot of experience in construction. *Affiliation to political party*: "From what I know, the contractor is independent (is a party executive of the ruling party)." *Independent* means not aligned with any political party.

vignettes to bureaucrats about different types of firms that were bidding for a contract to construct a new classroom block.¹³ I randomly manipulated two variables: (a) the party affiliation of the contractor (allied with the ruling party vs. nonpartisan) and (b) their experience in construction work. Figure 1 displays the results and demonstrates that partisan firms can win contracts even when they have limited experience in construction.¹⁴

To engage in *restricting sales* or *secret information* strategies, mayors must rely on the cooperation of bureaucrats. Regarding the former, it is the job of procurement officers to print and sell tender applications to contractors. The procurement officer must therefore agree to restrict the sale of application documents. Budget and finance officers who work for local governments have an incentive to increase the sales of applications, as these sales generate revenue for the local government. Therefore, the budget and finance officers usually know when the procurement officer limits sales. As regards the latter

¹¹By law, districts must evaluate the bids of three or more companies before they award a contract.

¹²One interviewee likened this method to taking an exam and one person being given the questions in advance.

¹³This is the most common project undertaken by local governments.

¹⁴My account of mayors manipulating local procurement to fund election campaigns is similar to qualitative accounts provided by Luna (2019), who conducted interviews with party executives, bureaucrats, mayors, and contractors in a number of local governments in Ghana.

strategy, while the district engineer may not directly provide a copy of his estimates to the preferred contractor, she will know whether the mayor does this, as it is obvious when one of the contractors submits a proposal that matches the internal documents. Again, the planning officer and other members of the evaluation panel are likely to be aware when secret information has been provided, as they also have access to the internal documents.

How Politicians Control Bureaucrats through Transfers

Bureaucrats who work in Ghana's local government are hired by the Local Government Service (LGS), which has offices in the capital city, Accra. The recruitment process for professional positions involves candidates passing a set of written exams or interviews. Recent empirical analysis suggests that local bureaucrats in professional positions are hired meritocratically, with patronage hiring confined to menial posts (Brierley, forthcoming). Local bureaucrats are highly educated: The vast majority hold a bachelor's degree (87%), and a significant minority holds a master's degree (39%).¹⁵ While local bureaucrats, may have an incentive to be corrupt, they can not do so without coordinating with other bureaucrats or the district's mayor. Mayors can monitor local bureaucrats, as they work in the same offices. Local bureaucrats also do not sell outputs to individual clients. As discussed earlier, these conditions limit bureaucrat-led predation. The meritocratic recruitment process further instills a sense of professionalism in personnel. My interviews with bureaucrats suggest they have a strong desire to comply with legislation and to advance the welfare of citizens in their districts. These anecdotes complement empirical work that demonstrates that bureaucrats who are hired on the basis of merit are less likely to be corrupt (Oliveros and Schuster 2018).

Once recruited, bureaucrats have limited control over where the LGS posts them to work. Bureaucrats can specify which region(s) they prefer, but their final posting depends on vacancies at the time of hiring. The LGS, however, often posts bureaucrats to localities where they have social, religious, or linguistic ties. My survey data of bureaucrats (discussed further below) show that 44% of bureaucrats work in their home regions. Over the course of their careers, bureaucrats typically work in a number of local governments. On average, bureaucrats spend about

four years working in a particular local government, although a significant minority (16%) spends less than two years in a district. Seventy percent of bureaucrats in the sample have been transferred at least once. Many of these transfers are a product of regular rotations of staff. However, some transfers result from bureaucrats' noncompliance with the wishes of individual mayors, including refusing or questioning politicians' requests to facilitate corrupt procurement deals. Considering the politicization of transfers, a significant majority of bureaucrats whom I surveyed (61%) agreed that transfers are more likely in the years following an election than in other years. This suggests that bureaucratic postings are not free from political considerations. Bureaucrats I interviewed noted that rotations occur after elections because some mayors attempt to work with bureaucrats whom they consider as copartisans and thus more likely to assist them in capturing campaign funds for the party.¹⁶

Two different institutions control the transfer process: The LGS is the final authority on transfers that occur across regions, whereas the country's ten regional ministers (who are appointed by the government) authorize transfers within regions. Transfers within regions are more common because mayors usually find it easier to communicate with the regional minister than the head of the LGS. Transfers present a threat to bureaucrats because of the significant costs associated with being transferred. Bureaucrats interviewed for this study highlighted two main costs of transfers. First, there are financial costs associated with being posted to an undesirable, usually rural, district. These costs result from civil servants having to live apart from their families, and they include additional accommodation, communication, and travel expenses. In rural towns, spouses who work outside the public sector struggle to obtain permanent employment. For these reasons, civil servants who work in remote districts often have to live alone during the week and see their families only on weekends.

Second, bureaucrats discussed the psychological costs of being tagged by a politician as a noncompliant (or "stubborn") officer, which include not being given work to do and being treated as an outsider. Bureaucrats also referred to the tight networks that mayors operate in, especially within regions. Mayors relay information through these networks about bureaucrats—especially those who refuse to assist them in their corrupt deals. One bureaucrat noted the costs of being labeled as a noncompliant officer:

¹⁵See Table 1. In comparison, Ghana's most recent census (in 2010) reveals that 2% of Ghanaians have a university education.

¹⁶I cite these statistics from the survey that I conducted because empirical data on the regularity and destinations of transfers for each bureaucrat do not exist.

They [the DCE] will go to the regional minister and transfer you. Next district they will say you aren't a team player. It's very difficult to apply the rules. This is how they put fear in you. You crawl back into your shell. If they see you as someone who moves around a lot you are tagged as a bad officer. Meanwhile, you are trying to inject some sanity into the whole system. You are branded.

Data and Measurement Sampling of Districts and Respondents

I surveyed individual bureaucrats to measure corruption in public procurement. To select bureaucrats, I first restricted the sample to five southern regions of the country.¹⁷ These regions contain 126 districts. I then selected a stratified, random sample of 80 districts. Appendix A in the supporting information (SI) discusses the sampling procedure in detail and presents a map of the selected districts. The sampled districts are representative of the study regions and are broadly representative of the entire country, although slightly wealthier on average (see SI Table A.1).

The bureaucrats surveyed hold top professional positions, which are consistent across districts: District Coordinating Director, Assistant Director, Budget Officer, Finance Officer, Auditor, Planning Officer, Procurement Officer, District Engineer, Head of Education, Head of Health, Head of Works, and Head of Social Development. Bureaucrats in these positions are involved in the everyday implementation of procurement processes: selling tender documents, evaluating bids, planning and designing local public goods projects, issuing contracts to firms, and monitoring and paying contractors. The final sample contains responses from between 8 and 15 bureaucrats from each local government.¹⁸ Given that the districts were chosen randomly, and that positions are held constant across local governments, these bureaucrats should be representative of this top layer of bureaucrats within the sampled regions.

The sampling procedure generated a sample of 864 bureaucrats. Table 1 displays relevant characteristics of the bureaucrats in the sample. The typical survey respondent was 44 years old, had spent 13 years working in the public

Variable	Mean	St. Dev.	Min	Max
Male	0.87	0.34	0	1
Age	43.51	9.64	23	65
Bachelor's degree	0.87	0.34	0	1
Master's degree	0.39	0.49	0	1
Years in public sector	13.28	10.00	0.42	40.81
Years at current district	3.31	3.18	0.00	27.30
Interview during hiring	0.82	0.39	0	1
Exam during hiring	0.41	0.49	0	1
Member or observer of	0.74	0.44	0	1
district tender committee				

 TABLE 1
 Characteristics of Local Bureaucrats

in the Sample

Note: N = 864.

sector, and had been at his or her current district for 3 years. Roughly three-quarters (74%) of respondents are members or observers of their district's tender committee.

Dependent Variable

Corruption is difficult to measure. Every data collection method has advantages and disadvantages in terms of reliability. The advantage of getting data from civil servants directly is that these actors have better knowledge of corruption in the public sector than entrepreneurs or experts, who many research organizations rely upon for data on corruption.

In countries with reliable audit data, scholars can use these data to measure subnational variation in corruption. However, Ghana does not have such data. Instead, it is an open secret that mayors and bureaucrats bribe auditors not to report corruption. The disadvantage of surveying local bureaucrats is that they may have an incentive to underreport illegal behavior. Fear of admitting to corruption could stem from a concern that the government will punish them for revealing financial misappropriation. Alternatively, it could result from their desire not to admit to socially undesirable acts in public.

To mitigate these concerns, I used a randomizedresponse (RR) indirect survey technique to uncover unbiased estimates of corrupt practices (Blair, Imai, and Zhou 2015). Researchers have shown that the estimates derived using this method are much closer to observed actual rates of sensitive behavior compared to direct survey techniques (Rosenfeld, Imai, and Shapiro 2016). The RR method attempts to solicit honest answers about sensitive behavior by providing respondents with plausible deniability.

¹⁷This decision was based on financial considerations. About 57% of Ghana's population resides in these regions.

¹⁸There is variation in the number of total responses across districts because not all bureaucrats in these positions were available during the survey, and in some instances, both the head of a department and her deputy were interviewed.

To do so, researchers give respondents a randomization device, such as a die or coin, which they use to determine whether they should provide an honest or predetermined ("forced") response. When using a die, the enumerator does not observe what number the respondent rolls. By introducing random noise to responses, individuals are protected because enumerators do not know whether a positive response is because of the roll or because it is the respondent's honest answer.

I used a die to randomize responses. Respondents each rolled the die and followed a simple set of instructions. If they rolled a "1," they answered "yes" regardless of whether this was their truthful answer. If they rolled a "6," they answered "no." If they rolled any other number, they were instructed to answer honestly. Critics of this method suggest that it is not an appropriate technique to use on respondents with low levels of education. Yet given that almost all of the bureaucrats in the survey have a bachelor's or master's degree (see Table 1), this is not a significant concern in this study. In addition, before answering the outcome question on corruption, the survey included questions to check that respondents understood the RR technique. The survey enumerators were instructed to continue to explain the technique if the respondent did not understand.¹⁹

The dependent variable is a binary (yes = 1; no =0) response to the following question: "In this district, are contracts granted to contractors who are likely to give part of the money to the election campaign of the incumbent party?" As the discussion above suggests, bureaucrats are key actors in the procurement process and have intimate knowledge of how and when politicians attempt to circumvent competitive procedures. In this question, I refrain from asking respondents directly whether they personally engage in corruption, but ask more generally whether corruption occurs in their district. I use this approach for two reasons. First, I anticipated that framing the question more generally would solicit more honest responses. Second, it is somewhat misleading to ask bureaucrats whether they engage in corruption themselves. As the strategies that I discussed earlier highlight, there are usually many steps that ultimately result in an uncompetitive transaction. No single individual is to blame, and therefore many individuals may not think they are individual perpetrators of corrupt acts.

Once I collected the data, I used the following equations to calculate the actual proportion of respondents who reported corruption. Z_i represents the latent binary response to the sensitive question for each respondent, *i*. The observed response represents the dependent variable, Y_i (1 for "yes" and 0 for "no"). R_i denotes a latent random variable that can take one of the three possible values: $R_i = 1$ ($R_i = -1$), indicating that respondent *i* is forced to answer "yes" ("no"), and $R_i = 0$, indicating that the respondent is providing a truthful answer, Z_i . Then the forced design implies the following equality:

$$Pr(Y_i = 1) = p_1 + Pr(Z_i = 1)(1 - p_1 - p_0), \quad (1)$$

where p_0 is the probability of a forced "no" response $(p_0 = Pr(R_i = -1))$, and p_1 is the probability of a forced "yes" response $(p_1 = Pr(R_i = 1))$. Rearranging Equation (1) allows us to derive the probability that a respondent truthfully answers "yes" to the sensitive question:

$$Pr(Z_i = 1) = \frac{Pr(Y_i = 1) - p_1}{(1 - p_1 - p_0)}.$$
(2)

Applying Equation (2) to the data shows that just under half of bureaucrats, 46.0%, report procurement corruption in their districts (95% CI: 40.9 to 50.8%).²⁰

Explanatory Variables

I argue that when politicians have the ability to transfer bureaucrats, civil servants are more likely to engage in corruption. To test this hypothesis, I asked bureaucrats how much influence mayors have over the transfer of bureaucrats in their districts. I asked this question at the start of the survey to guard against potential bias. Respondents answered on a 4 point scale (1 = No influence; 4 = A lot of influence).²¹

Variation in responses, which I label *political discretion*, stems from the political connections of both individual politicians and bureaucrats. Transfers must be authorized by one of two political figures: the regional minister (for transfers within a region) or the head of the local government service (for transfers across regions).²² Mayors who have personal connections to these political elites find it easier to transfer bureaucrats. At the same time, bureaucrats may have connections to the same elites, which they can use to block transfers.²³

²⁰I calculate the confidence interval using a bootstrapping method.

²²The head of the LGS is a political appointee.

¹⁹SI Table B.3 shows that the results are robust to only including respondents (78%) who answered the RR comprehension question correctly the first time.

²¹The exact question wording was as follows: In reality, how much influence does the MCE/DCE have on the transfer of bureaucrats in your district?

²³I collect data for both the dependent variable and explanatory variable using the survey with bureaucrats. There is some concern that bureaucrats may not be adequately informed about the

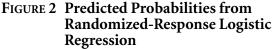
While the majority of respondents report that the mayor has a lot of influence in determining transfers in their districts, a small minority reports that they have no influence. On average, respondents agree that mayors have a lot of control over the transfer process—the mean is 3.4 on a 4 point scale.

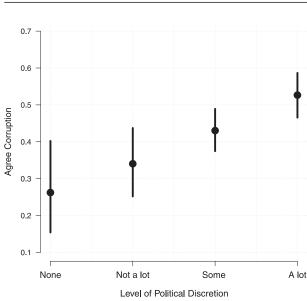
Main Results

In this section, I test my hypothesis that corruption is positively associated with the degree of discretion that local politicians have over the careers of bureaucrats. I conduct a multivariate logistic regression analysis that accounts for the fact that the outcome variable is derived using an RR technique.²⁴ I first analyze the bivariate relationship between corruption and political discretion. I find that this relationship is positive and statistically significant at the 2% level (column 1). I next introduce bureaucrat-level controls: gender, age, education, time at current district, and ethnicity (column 2).²⁵ Next, I add region fixed effects (column 3) and finally district-level controls: population, local gross domestic product, and an indicator of whether the district receives revenues from natural resources (column 4).²⁶ The regression results show that the relationship between political discretion and corruption remains positive and statistically significant in each of the columns.²⁷ I present the coefficients and standard errors

²⁶SI Appendix B discusses these variables in more detail.

²⁷A potential concern in using the RR technique is that respondents will not follow the rules. Instead, they may provide their honest response or simply deny engaging in the activity due to fear. While some respondents may not have followed the rules, the main result





Note: This figure displays the predicted probability of a "yes" response to the RR question on corruption. I estimate these probabilities using Model 4 of SI Table B.1.

in SI Table B.1. As individual responses may be correlated within districts, I also run the same analysis using a block bootstrap approach. The bootstrapped results (see SI Figure C.1) are consistent with the main results.²⁸

To demonstrate the substantive significance of the positive association that I find between political discretion and corruption, and to provide a more intuitive interpretation of the results, I calculate the predicted probability of a "yes" response varying the mayors' ability to transfer bureaucrats. Figure 2 displays these probabilities. The estimate on the far left is the predicted probability for bureaucrats who report that their mayors have "no

transferal powers of their mayor. However, concerns of inaccuracy are somewhat mitigated because bureaucrats' *perceptions* are what shape their behavior. It is also unlikely that bureaucrats' perceptions of corruption influenced their response to the transfer question because the latter question was in the survey before any discussion of corruption. The survey contained two questions on corruption the list experiment and the RR question—both of which came at the end to protect against priming.

 $^{^{24}}$ For further details of the exact model specification, see Blair, Imai, and Zhou (2015). I conduct these analyses using the *RR* package in R.

²⁵Bureaucrats' ethnicity serves as a rough proxy of their partisanship (see Brierley forthcoming). In the survey, I asked each bureaucrat which party he or she would vote for if an election were held tomorrow. However, 43% of respondents did not provide an answer. Accordingly, I do not control for partisanship in the main analysis. As a robustness check, I reanalyze the data on the subset of bureaucrats who answered this question (N = 488), and control for whether the bureaucrat is aligned with the ruling party (NDC). SI Table B.3 displays the results, which remain consistent with the main results.

will hold as long as respondents' propensity to not follow the instructions is not correlated with their perceptions of the power of the mayor.

²⁸In the supporting information, I also present two additional robustness checks. First, I verify that the results are not driven by respondents from any particular district. I demonstrate that the results are robust to dropping all responses from one district at a time (see SI Figure D.1). Second, I aggregate responses across districts and classify districts according to whether the majority of bureaucrats perceive the mayor as having a *high* or *low* level of political discretion. The theory implies that in districts where *most* bureaucrats perceive the mayor to have a high level of discretion, the share of bureaucrats who agree that there is corruption will be higher. A cross-tabulation analysis (SI Table F.1) confirms this: The share of bureaucrats who report corruption in low-discretion districts is 37%, compared to 48% in high-discretion districts.

influence" on transfers. The right-hand estimate displays the same estimate for bureaucrats who say their mayor has "a lot" of influence. The results show that more than half of the bureaucrats (53%) report corruption when politicians have a lot of discretionary control, compared to just over a quarter (26%) when politicians have limited influence. This is equivalent to a 51% decrease in the probability of corruption. The larger confidence interval around the far left-hand point estimate results from the fact that the distribution of the explanatory variable is right-skewed: Fewer bureaucrats report that politicians have no influence than those who say they have a lot of influence. Overall, these results support the hypothesis that higher levels of corruption are associated with higher levels of political discretion.²⁹

Disaggregating between Bureaucrats in Rural and Urban Districts

An observable implication of the theory is that the effect of political discretion will be higher for bureaucrats who work in relatively more desirable locations. While all local governments' offices in Ghana are in district capitals, these towns vary in their levels of economic development. For bureaucrats working in more economically developed districts, transfers impose higher costs. This grants politicians greater leverage by lowering the incentives of bureaucrats to resist pressure from mayors to facilitate corruption. This analysis confirms that discretion plays a more significant role in determining levels of corruption in urban districts. The coefficient on political discretion is 0.56 (significant at the 12% level) for bureaucrats working in urban districts and 0.41 (significant at the 1% level) for bureaucrats working in rural districts (see SI Table E.1).

Alternative Explanations

An alternative explanation of the positive association between political oversight and corruption is that more perceptive bureaucrats are likely to know that mayors can control bureaucrats, and that mayors award contracts to contractors who offer to fund the ruling party. Bureaucrats' perceptiveness is then a potential confounding variable. I attempt to quell this concern by controlling for bureaucrat characteristics that may serve as a proxy for their perceptiveness or knowledge of the operation of local governments. My results already control for level of education and time working in the current district, which may be proxies for perceptiveness. In addition, I add a control for whether the bureaucrat is a member of the district procurement committee, which may indicate that he or she is more aware of politicians' informal controls and desires to capture illegal rents. Controlling for bureaucratic perceptiveness, I continue to find a positive association between political discretion and corruption (see SI Table B.2, column 1).³⁰

Another rival hypothesis is that local politicians may have characteristics that drive both their ability to transfer bureaucrats and their propensity to engage in corruption. This would also lead to a positive association between these two variables, but political discretion in this case would not be the cause of corruption. In the theory section, I argue that politicians' need to obtain election campaign funds drives their propensity to be corrupt. This would suggest that politicians who are actively seeking higher-level political offices are more likely to engage in corruption. These politicians, who are aggressively seeking to advance their political careers, may also have more influence on bureaucratic transfers, perhaps because they have been involved in politics longer than those who are not seeking higher office. I attempt to rule out this concern by collecting data on the length of time each mayor has been in office, as well as which of the mayors in the sample ran in the previous parliamentary primaries (in 2015). I then control for these two variables in regression analyses and continue to find a positive association between political discretion and corruption (see SI Table B.2, columns 2–3).

Finally, readers may ask why unelected mayors need to capture illicit rents to fund election campaigns. There are two main reasons. First, mayors are the main representatives of the ruling party in each district. They are expected to campaign on behalf of the presidential flag bearer of their party. Mayors also have strong incentives to campaign because their reappointment is conditional on the incumbent president retaining power. Second, as discussed above, many mayors use the position as a

²⁹This analysis assumes a linear relationship between the independent variable and level of corruption. I verify this assumption by conducting the analysis with each category entering the regression as a dummy variable. As an additional robustness check, I also conduct the analysis on the subsample of the 78% of respondents (N = 671) who answered the RR comprehensive test question correctly the first time. I instructed survey enumerators to keep explaining the method when respondents got the answer wrong. When I conduct my analysis on this subsample, the results remain the same (see SI Table B.3).

³⁰In column 4 of SI Table B.2, I add additional controls that proxy for bureaucratic quality because quality may also be associated with bureaucrats' propensity to be transferred. In addition to education and age, I control for the number of years each civil servant has been working in the public sector and whether he or she entered the public sector via competitive examinations. The results remain the same.

TABLE 2 Items for Control and Treatment Lists

Control	Treatment		
(1) Skills needed in another district(2) Bad relationship	(1) Skills needed in another district(2) Bad relationship with		
with mayor	mayor		
(3) Dislike the local area	(3) Attempt to expose misconduct(4) Dislike the local area		

springboard into Parliament: About a quarter of mayors in the sample sought parliamentary office in 2015.³¹

List Experiment to Assess Mechanism

To more systematically assess the mechanism for corruption that I propose, the survey with bureaucrats also included a list experiment. The aim of the list experiment was to demonstrate that when bureaucrats take a stand against corruption, they believe this may result in their being transferred. The results of the list experiment support my argument that politicians use, or threaten to use, transfers coercively in response to bureaucratic behavior.

The survey experiment involved asking bureaucrats to identify behavior that is likely to cause them to be moved to a different local government. I ask, "How many of these are likely reasons for a bureaucrat to be transferred to work in another district?"³² I exposed half of the respondents at random to the treatment list and half to the control list. On the treatment list, I included "Attempt to expose misconduct" as the sensitive item (see Table 2). I focus on whistle-blowing as opposed to, for example, not granting a contract to a firm that the mayor wants because individual bureaucrats who have the power to be whistle-blowers on their own do not have the power to individually award contracts. SI Appendix G discusses how I implemented the list experiment in more detail. Importantly, I show that the list experiment does not suffer from a design effect-instances where responses to control items change with the addition of a sensitive item to the list (see Blair and Imai 2012).

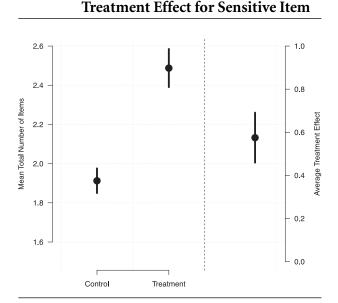


FIGURE 3 Mean Responses and Average

Note: The two points on the left display the mean number of items for the control and treatment lists, respectively (N = 864). The far right point displays the average treatment effect.

Figure 3 displays the results of the experiment. The estimate on the left shows the mean number of items respondents agreed are reasons for transfers in the control list (1.91, compared to 2.49 for the treatment list). These results show that 58% of bureaucrats (95% CI: 46 to 69%) agreed that speaking up about corruption can cause them to be transferred. These results support the mechanism that I propose on the relationship between corruption and bureaucratic transfers. They complement the qualitative data and, importantly, show that such sentiments are not confined to a minority of bureaucrats.

Conclusion

Political corruption is a problem that plagues developing democracies. To engage in corruption, politicians must often co-opt the bureaucrats who are involved in the administrative processes that politicians seek to manipulate to capture state resources. In this article, I examine the conditions under which bureaucrats are likely to help politicians to facilitate corruption. Using data from an original survey of local bureaucrats across 80 randomly selected local governments in Ghana, I document a positive association between political discretion and bureaucrats' propensity to engage in corruption. This relationship is robust to a variety of specifications.

³¹In the hierarchy of political positions, members of Parliament are generally seen as one rank above the DCE (mayor) position.

³²Although the question wording does not mention mayors directly, as I note above, transfers are at the direction of mayors or the LGS. I expect bureaucrats to expect that the LGS directs transfers on the basis of skills (item 1), and mayors attempt transfers based on bad personal relationships (item 2) and in response to individual bureaucrat behavior (item 3). Item 4 is included to protect against ceiling effects.

Overall, the results suggest that greater levels of political discretion can increase corruption, and that oversight tools are subject to abuse by politicians. This raises the critical question of how to make local politicians and bureaucrats more accountable. This study is not the first to discuss the negative effects of political control over transfers. In India, local politicians also use transfers to punish bureaucrats who do not capture sufficient rents on behalf of politicians (Wade 1982). Transfers can also be seen as one of many tools that in different contexts politicians can use to punish bureaucrats during their careers in the public sector: Interfering in promotion decisions, docking bonuses, and administratively sidelining noncompliant bureaucrats are alternative potential tools.

There are two possible policy responses to the politicization of transfers, both of which seek to protect bureaucrats from threats of discretionary oversight. The first option is to place strict rules on the movement of civil servants. Bureaucrats, for example, could be contracted to work in a local government for a fixed period of time. The second option is to use transfers to incentivize public servants to work hard. Common to both of these policy options is the addition of greater structure and uniformity of movement both across positions and between locations. Until there is greater predictability in bureaucrats' future careers, they are likely to be remain susceptible to satisfying the short-term, often selfish, ambitions of their political principals.

References

- Bandiera, Oriana, Andrea Prat, and Tommaso Valletti. 2009. "Active and Passive Waste in Government Spending: Evidence from a Policy Experiment." *American Economic Review* 99(4): 1278–1308.
- Banerjee, Abhijit, Rema Hanna, and Sendhil Mullainathan. 2013. "Corruption." In *The Handbook of Organizational Economics*, ed. Robert Gibbons and John Roberts. Princeton, New Jersey: Princeton University Press, 1109–47.
- Barkan, Joel D. 2009. Legislative Power in Emerging African Democracies. Boulder, CO: Lynne Rienner.
- Blair, Graeme, and Kosuke Imai. 2012. "Statistical Analysis of List Experiments." *Political Analysis* 20(1): 47–77.
- Blair, Graeme, Kosuke Imai, and Yang-Yang Zhou. 2015. "Design and Analysis of the Randomized Response Technique." *Journal of the American Statistical Association* 110(511): 1304–19.
- Bratton, Michael, Ravi Bhavnani, and Tse-Hsin Chen. 2012. "Voting Intentions in Africa: Ethnic, Economic or Partisan?" *Commonwealth & Comparative Politics* 50(1): 27–52.
- Brierley, Sarah. 2012. "Party Unity and Presidential Dominance: Parliamentary Development in the Fourth Republic of Ghana." *Journal of Contemporary African Studies* 30(3): 419–39.

- Brierley, Sarah. Forthcoming. "Combining Patronage and Merit in Public Sector Recruitment." *Journal of Politics*.
- Bussell, Jennifer. 2013. *Corruption and Reform in India: Public Services in the Digital Age.* New York: Cambridge University Press.
- Carpenter, Daniel P. 2001. The Forging of Bureaucratic Autonomy: Reputations, Networks, and Policy Innovation in Executive Agencies, 1862–1928. Princeton, NJ: Princeton University Press.
- Charron, Nicholas, Carl Dahlström, Mihály Fazekas, and Victor Lapuente. 2017. "Careers, Connections, and Corruption Risks: Investigating the Impact of Bureaucratic Meritocracy on Public Procurement Processes." *Journal of Politics* 79(1): 89–104.
- Coalition for Accountable Political Financing. 2007. *The Money Factor in Poll Race: A Monitoring Report of the 2008 General Election.* Nairobi: CAPF.
- Dal Bó, Ernesto, Frederico Finan, and Martín A. Rossi. 2013. "Strengthening State Capabilities: The Role of Financial Incentives in the Call to Public Service." *Quarterly Journal of Economics* 128(3): 1169–1218.
- Di Tella, Rafael, and Ernesto Schargrodsky. 2003. "The Role of Wages and Auditing during a Crackdown on Corruption in the City of Buenos Aires." *Journal of Law and Economics* 46(1): 269–92.
- Diamond, Larry. 2008. "The Rule of Law versus the Big Man." Journal of Democracy 19(2): 138–49.
- Eggers, Andrew C., and Arthur Spirling. 2014. "Guarding the Guardians: Legislative Self-Policing and Electoral Corruption in Victorian Britain." *Quarterly Journal of Political Science* 9(3): 337–70.
- Evans, Peter B. 1995. Embedded Autonomy: States and Industrial Transformation. Princeton, NJ: Princeton University Press.
- Evans, Peter, and James E. Rauch. 1999. "Bureaucracy and Growth: A Cross-National Analysis of the Effects of 'Weberian' State Structures on Economic Growth." *American Sociological Review* 64(5): 748–65.
- Ferraz, Claudio, and Frederico Finan. 2008. "Exposing Corrupt Politicians: The Effects of Brazil's Publicly Released Audits on Electoral Outcomes." *Quarterly Journal of Economics* 123(2): 703–45.
- Ferraz, Claudio, and Frederico Finan. 2011. "Electoral Accountability and Corruption: Evidence from the Audits of Local Governments." *American Economic Review* 101(4): 1274– 1311.
- Fukuyama, Francis. 2013. "What Is Governance?" *Governance* 26(3): 347–68.
- Geddes, Barbara. 1994. *Politician's Dilemma: Building State Capacity in Latin America*. Berkeley: University of California Press.
- Gingerich, Daniel W. 2013. *Political Institutions and Party-Directed Corruption in South America: Stealing for the Team.* New York: Cambridge University Press.
- Gingerich, Daniel W., Virginia Oliveros, Ana Corbacho, and Mauricio Ruiz-Vega. 2016. "When to Protect? Using the Crosswise Model to Integrate Protected and Direct Responses in Surveys of Sensitive Behavior." *Political Analysis* 24(2): 132–56.
- Gottlieb, Jessica. 2016. "Greater Expectations: A Field Experiment to Improve Accountability in Mali." American Journal of Political Science 60(1): 143–57.

- Grindle, Merilee S. 2012. *Jobs for the Boys: Patronage and the State in Comparative Perspective*. Cambridge, MA: Harvard University Press.
- Grossman, Guy, and Kristin Michelitch. 2018. "Information Dissemination, Competitive Pressure, and Politician Performance between Elections: A Field Experiment in Uganda." *American Political Science Review* 112(2): 280–301.
- Gulzar, Saad, and Benjamin J. Pasquale. 2017. "Politicians, Bureaucrats, and Development: Evidence from India." *American Political Science Review* 111(1): 162–83.
- Huntington, Samuel P. 1968. *Political Order in Changing Societies*. New Haven, CT: Yale University Press.
- Iyer, Lakshmi, and Anandi Mani. 2012. "Traveling Agents: Political Change and Bureaucratic Turnover in India." *Review* of *Economics and Statistics* 94(3): 723–39.
- Kiewiet, D. Roderick, and Mathew D. McCubbins. 1991. *The Logic of Delegation*. Chicago: University of Chicago Press.
- Kraay, Aart, and Peter Murrell. 2016. "Misunderestimating Corruption." *Review of Economics and Statistics* 98(3): 455–66.
- Lewis-Faupel, Sean, Yusuf Neggers, Benjamin A. Olken, and Rohini Pande. 2016. "Can Electronic Procurement Improve Infrastructure Provision? Evidence from Public Works in India and Indonesia." *American Economic Journal: Economic Policy* 8(3): 258–83.
- Lindberg, Staffan I. 2003. "It's Our Time to 'Chop': Do Elections in Africa Feed Neo-Patrimonialism Rather Than Counter-Act It?" *Democratization* 10(2): 121–40.
- Luna, Joseph. 2019. *Political Financing in Developing Countries:* A Case from Ghana. London: Routledge.
- McCubbins, Mathew D., Roger G. Noll, and Barry R. Weingast. 1987. "Administrative Procedures as Instruments of Political Control." *Journal of Law, Economics, & Organization* 3(2): 243–77.
- McCubbins, Mathew D., and Thomas Schwartz. 1984. "Congressional Oversight Overlooked: Police Patrols versus Fire Alarms." *American Journal of Political Science* 28(1): 165– 79.
- Mironov, Maxim, and Ekaterina Zhuravskaya. 2016. "Corruption in Procurement and the Political Cycle in Tunneling: Evidence from Financial Transactions Data." *American Economic Journal: Economic Policy* 8(2): 287–321.
- Mwangi, Oscar Gakuo. 2008. "Political Corruption, Party Financing and Democracy in Kenya." *Journal of Modern African Studies* 46(2): 267–85.
- Ohman, Magnus. 2014. "Africa." In *Funding of Political Parties and Election Campaigns: A Handbook on Political Finance*, ed. Elin Falguera, Samuel Jones and Magnus Ohman. Stockholm, Sweden: International IDEA, 39–81.
- Oliveros, Virginia, and Christian Schuster. 2018. "Merit, Tenure, and Bureaucratic Behavior: Evidence from a Conjoint Experiment in the Dominican Republic." *Comparative Political Studies* 51(6): 759–92.
- Olken, Benjamin A. 2007. "Monitoring Corruption: Evidence from a Field Experiment in Indonesia." *Journal of Political Economy* 115(2): 200–249.
- Olken, Benjamin A., and Rohini Pande. 2012. "Corruption in Developing Countries." *Annual Review of Economics* 4(1): 479–509.
- Prempeh, H. Kwasi. 2008. "Presidents Untamed." Journal of Democracy 19(2): 109–23.
- Prendergast, Canice. 2008. "Intrinsic Motivation and Incentives." American Economic Review 98(2): 201–5.

- Raffler, Pia. 2019. "Does Political Oversight of the Bureaucracy Increase Accountability? Field Experimental Evidence from an Electoral Autocracy." Working paper. http://piaraffler.com/wp-content/uploads/2019/06/Raffler_ Political-Oversight_June2019.pdf.
- Reinikka, Ritva, and Jakob Svensson. 2011. "The Power of Information in Public Services: Evidence from Education in Uganda." *Journal of Public Economics* 95(7–8): 956–66.
- Richards, Peter G. 1963. *Patronage in British Government*. Toronto: University of Toronto Press.
- Rosenfeld, Bryn, Kosuke Imai, and Jacob N. Shapiro. 2016. "An Empirical Validation Study of Popular Survey Methodologies for Sensitive Questions." *American Journal of Political Science* 60(3): 783–802.
- Saffu, Yaw. 2003. "The Funding of Political Parties and Election Campaigns in Africa." In *Funding of Political Parties and Election Campaigns*, ed. Reginald Austin and Maja Tjernström. Stockholm, Sweden: International IDEA, 21–29.
- Schwindt-Bayer, Leslie A., and Margit Tavits. 2016. Clarity of Responsibility, Accountability, and Corruption. New York: Cambridge University Press.
- Shleifer, Andrei, and Robert W. Vishny. 1993. "Corruption." Quarterly Journal of Economics 108(3): 599–617.
- Svensson, Jakob. 2005. "Eight Questions about Corruption." Journal of Economic Perspectives 19(3): 19–42.
- Transparency International. 2014. "Curbing Corruption in Public Procurement: A Practical Guide." Technical report. https://www.transparency.org/whatwedo/publication/curbing_corruption_in_public_procurement_a_practical_guide.
- Treisman, Daniel. 2000. "The Causes of Corruption: A Cross-National Study." Journal of Public Economics 76(3): 399–457.
- Wade, Robert. 1982. "The System of Administrative and Political Corruption: Canal Irrigation in South India." *Journal of Development Studies* 18(3): 287–328.
- Weber, Max. 1978. Economy and Society: An Outline of Interpretive Sociology. Berkeley: University of California Press.
- Williams, Martin J. 2017. "The political economy of unfinished development projects: Corruption, clientelism, or collective choice?" American Political Science Review 111(4): 705–23.

Supporting Information

Additional supporting information may be found online in the Supporting Information section at the end of the article.

Appendix A: Sampling procedure

Appendix B: Regression results: main analysis and robustness

Appendix C: Replication of results using a block bootstrap **Appendix D**: Cross-validation of results dropping respondents from one district at a time

Appendix E: Comparing the results across urban versus rural local governments

Appendix F: Cross-tabulation of corruption across different types of districts

Appendix G: Methodology for list experiment